BIOLOGY ENTRANCE TEST SAMPLE PAPER

sample paper only provides 10 MCQ and 2 SAQ

Actual Paper Total 30 MCQ + 4 SAQ

Each MCQ is 2 marks Each SAQ is 10 marks

Instructions

- 1. This is a **closed-book** test.
- 2. It has a time limit of **90 minutes** and allows for only **ONE attempt (submission)**.
- 3. Alert the invigilator if you are facing technical difficulties.
- 4. You are to **ensure** that:
 - your laptops, computers and any other devices used for this test is in good functioning order and have uninterrupted power supply and internet connection throughout the duration of the test.
 - you are in a conducive environment throughout the duration of the test.
 - your answers are correctly saved by the end of the test.
- 5. You are **allowed** to use:
 - a scientific calculator.
 - a blank piece of paper (no larger than A4 size) for rough work. The paper will not be accepted for submission at the end of the test.

6. You are **not allowed** to:

- leave the test or leave your devices throughout the duration of the test.
- use the washroom throughout the duration of the test.
- communicate with any person, either face-to-face or through any communication device, other than the invigilator.
- refer to any references, e.g. textbooks, resources from a laptop or smart devices etc.
- share materials (e.g. electronic calculator) during the test.
- use any communication devices such as mobile phones, tablets, smart watches, headsets during the test.
- 7. Enter the password provided by the invigilator to start Test paper.

Section A

Choose the most appropriate answer from the options provided. Each MCQ is worth 2 marks.

Question 1

Figure 1 shows the structure of a cell. Which statement below is **CORRECT**?

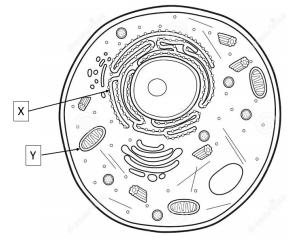


Figure 1

- A. This is an animal cell and organelle X provides the energy for the cell.
- B. This is an animal cell and organelle Y provides the energy for the cell.
- C. This is a plant cell and organelle X provides the energy for the cell.
- D. This is a plant cell and organelle Y provides the energy for the cell.

Question 2

Food sample testing was conducted and the results are shown in **Table 1** below:

Table 1		
Test	Food Sample Test Result	
lodine test	Blue-black	
Biuret test	Purple	
Emulsion test	Clear	
Benedict's test	ict's test Blue	

Which organic molecules are most likely found in the food?

- A. Starch and glucose
- B. Protein and glucose
- C. Starch and protein
- D. Protein and oil

Figure 2 shows the rate of activity of an enzyme-catalysed reaction. What happens when the solution becomes more alkaline, e.g., with pH 12?

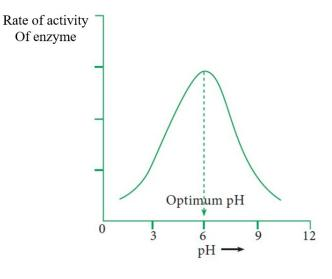


Figure 2

- A. Active site of the enzyme changes shape.
- B. Active site of the substrate changes shape.
- C. Activation energy of the enzyme increases.
- D. Activation energy of the enzyme decreases.

Question 4

Which of the following options describes "Diffusion"?

Key: "✓" = True; "×" = False

	Occurs in any substances, e.g., gas and liquid	Takes place through a partially permeable membrane	Substances move down a concentration gradient
Α	×	×	✓
В	✓	×	~
С	\checkmark	\checkmark	×
D	×	\checkmark	\checkmark

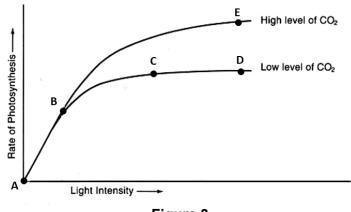
Question 5

Which of the following events would directly increase the area of carbon sinks in an ecosystem?

- A. Burning more plants
- B. Humans eating more meat
- C. Increasing soil stability
- D. Draining lakes

Joint Polytechnic Biology Entrance Test Sample Paper

Figure 3 shows the effect of varying light intensity and CO_2 level on the rate of photosynthesis.





What is limiting the rate of photosynthesis? A. Light intensity between Point A to B

- B. Light Intensity between Point A to B
- C. CO_2 level between Point A to B
- C. CO_2 level between Point A to B

D. CO_2 level between Point B to C

Question 7

Figure 4 shows a genetic condition that is genetically inherited in a family.

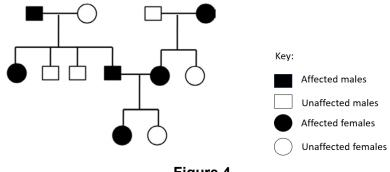


Figure 4

What does the family tree show about this condition?

- A. It could be dominant or recessive.
- B. It is co-dominant.
- C. It is dominant.
- D. It is recessive.

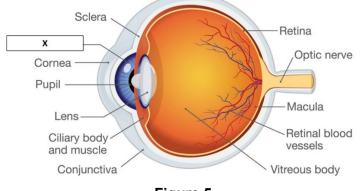
Question 8

Which of the following is an example of an ecological community?

- A. All the cells of a dog
- B. All the bees in a colony
- C. The people living in the same village
- D. The many types of microbes living in a human intestine

Joint Polytechnic Biology Entrance Test Sample Paper

Figure 5 shows the structure of the eye. The part labelled X is the _____, which controls the amount of light entering the pupil.

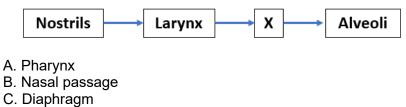




- A. Iris
- B. Blind spot
- C. Suspensory ligament
- D. Rectus muscle

Question 10

The diagram below shows the pathway of air flow into the body. The box labelled "X" should be_____.



D. Trachea

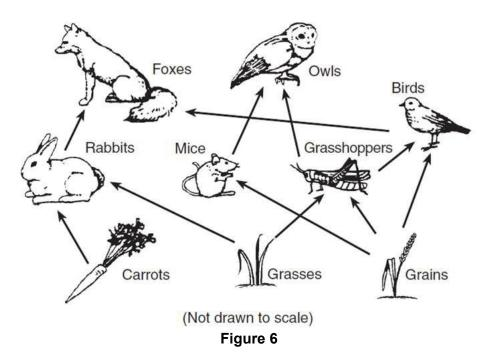
End of Section A

Section B

Provide your answers in the spaces below each question. NOTE: Round off your answers to <u>2 decimal</u> places, if applicable.

Question 11

Figure 6 shows a food web. Answer the following questions. (Total marks: 10 marks)



a) Identify **<u>ONE</u>** producer and explain why it is a producer in the food web. (4 marks)

b) Identify **<u>TWO</u>** secondary consumers and explain why they are secondary consumers in the food web. (3 marks)

c) State **<u>THREE</u>** ways in which energy may be lost between trophic levels. (3 marks)

Answer the following questions. (Total marks: 10 marks)

- a) Describe how carbon in the atmosphere is cycled in the Earth's ecosystem. (6 marks)
- b) Give **FOUR** reasons why phosphorus is important in the human body. (4 marks)

End of Section B

END OF PAPER